

# **MP2000EP**



Output Rating					
Voltage	Frequency		Standby	Prime	
400 V	50 Hz	KVA	2200	2000	
		KW	1760	1600	

## **Rating Definitions**

Ratings are in accordance with ISO 8528, ISO 3046, BS 5514.

## **Prime Rating**

Applicable for supplying continuous electrical power (no limitation to annual hours of operation), at variable load, in lieu of utility power network; 10% overload is permitted for 1 hour in every 12 hours.

### Standby Rating

Applicable for supplying continuous electrical power, at variable load, in the event of a utility power failure; no overload is permitted on standby ratings.

#### **Standard Reference Conditions**

Standard reference conditions 25°C (77°F) Air Inlet Temp, 100m (328 ft) A.S.L. 30% relative humidity.

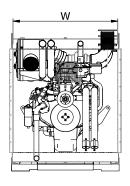
General Data		
Engine Make	Perkins	
Engine Model	4016-61TRG2	
Alternator Make	Stamford	
Alternator Model	PI 734F	
Control Unit	DSE 7x20	
Engine Speed: RPM	1500	
Fuel Tank Capacity (I)	TBC	
Fuel Consumption Standby (I/hr)	470.8	
Fuel Consumption Prime (I/hr)	418.1	
Fuel Consumption 75% (I/hr)	317.7	
Fuel Consumption 50% (I/hr)	223.5	

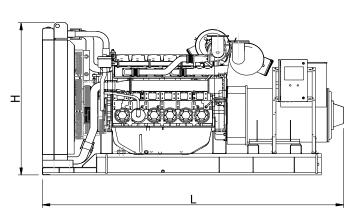
## **Optional Features and Customization**

Optional Features and Customization include:

- Weather and sound proof enclosure
- Stand-alone control panel
- Synchronizing panel
- Load sharing
- Residential silencer
- CE certification
- LV Circuit Breaker

Dimensions and Weights					
	Length	Width	Height	Weigh	t (Kg)
	(mm)	(mm)	(mm)	Dry	Wet
Open Set	5900	2200	2625	12215	12525
Canopied Set	TBC	TBC	TBC	TBC	TBC





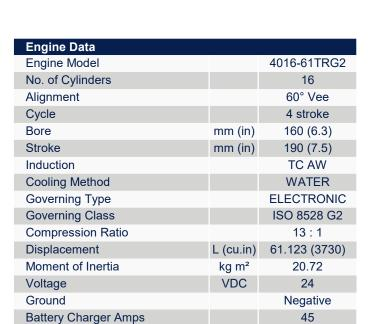
<sup>•</sup> Dimensions and weights are for guidance only. Certified drawings are available upon request. Specifications may change without notice.



**Engine Weight Dry** 

**Engine Weight Wet** 

# **MP2000EP**



Engine Performance Data		
Engine Speed	rpm	1500
Gross Engine Power Prime	kW (hp)	1774 (2377)
Gross Engine Power Standby	kW (hp)	1985 (2659)
BMEP Prime	kPa (psi)	2322 (336.8)
BMEP Standby	kPa (psi)	2598 (376.8)

Kg (lb)

Kg (lb)

5570 (12280)

5600 (12350)

Air System		
Combustion Air Flow Prime	m³/min	158
Combustion Air Flow Standby	m³/min	175
Max. Combustion Air Intake Restri	kPa	3.7

Alternator Physical Data	
No. of Bearings	1
Insulation Class	Н
Winding Pitch	2/3
Winding Code	N.A.
Wires	12
Ingress Protection Rating	IP23
Excitation System	N.A.
AVR Model	N.A.
Radio Interference Suppression	EN61000-6



Fuel System		
Recommended Fuel		Class A2 Diesel
Fuel Consumption Prime (110%)	l/hr	470.8
Fuel Consumption Prime (100%)	l/hr	418.1
Fuel Consumption Prime (75%)	l/hr	317.7
Fuel Consumption Prime (50%)	l/hr	223.5
Fuel Consumption Standby (110%	l/hr	N.A.
Fuel Consumption Standby (100%	l/hr	470.8
Fuel Consumption Standby (75%)	l/hr	354.6
Fuel Consumption Standby (50%)	l/hr	246.4
Fuel Consumption Continuous	l/hr	N.A.

(Based on diesel fuel with a specific gravity of 0.86 and conforming to BS2869 classA2,EN590

Cooling System		
Cooling System Capacity	(1)	270
Heat Radiation to Room*: Prime	kW	230
Heat Radiation to Room*: Standby	kW	250
Radiator Fan Load	kW	78
External Restriction to Airflow	Pa	250

Lubrication System		
Oil Filter Type		Replaceable elt.
Total Oil Capacity	(I)	237.2
Oil Pan Capacity:	(1)	213
Oil Type		SAE 15W40
Oil Cooling Method		Water-cooled

Exhaust System				
Maximum Allowable Back Pressur	kPa	4		
Exhaust Gas Flow: Prime	m³/min	475		
Exhaust Gas Flow: Standby	m³/min	475		
Exhaust Gas T°: Prime	°C	457		
Exhaust Gas T°: Standby	°C	489		

Alternator Operating Data				
Overspeed	rpm	2250		
Voltage Regulation: (Steady state)	%	±1		
Total Harmonic content	%	<5		
Short Circuit Capacity	%	>300		
Reactance (Xd)	%	TBC		
Reactance (X'd)	%	TBC		
Reactance (X"d)	%	TBC		

<sup>•</sup> Dimensions and weights are for guidance only. Certified drawings are available upon request. Specifications may change without notice.